JOB SEARCH REPORT - JUNE 2023

Page 1 of 2 | Who are the people looking for work?

Monthly Users 294

1 2.4%

FILTER

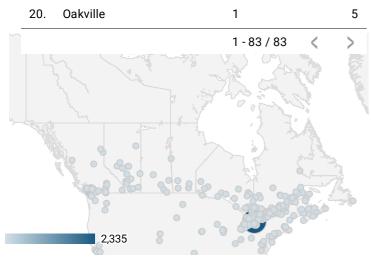
AGE GROUP

GENDER

TOOL

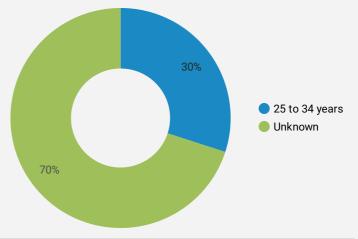
WEBSITE TRAFFIC BY LOCATION

	City	Users	Pageviews •
1.	Toronto	94	318
2.	Markham	12	42
3.	Gibsons	24	36
4.	Kawartha Lakes	2	29
5.	London	6	27
6.	Mississauga	13	21
7.	Port Perry	2	17
8.	Brampton	8	13
9.	Acton Vale	2	13
10.	Vaughan	7	10
11.	Amos	2	8
12.	Burlington	2	8
13.	Hamilton	5	7
14.	Calgary	4	7
15.	Whitchurch-Stou	1	6
16.	Ottawa	6	6
17.	Midland	1	6
18.	Kitchener	2	5
19.	Ludhiana	1	5
20.	Oakville	1	5
		1 - 92	/ 82 /

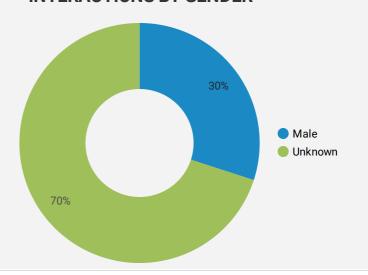








INTERACTIONS BY GENDER



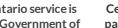
Source:

Job search data is collected from user interactions with the job finding tools on the workforceinnovation.ca website. Location data is collected by Google Analytics and cannot be filtered using the age range, gender or tool filters at the top of the page.









JOB SEARCH REPORT - JUNE 2023

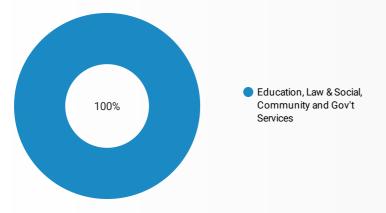
Page 2 of 2 | What kind of jobs are people looking for?

Monthly Users 294

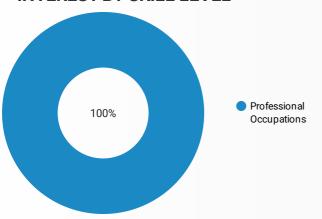
1 2.4%

FILTER AGE GROUP - GENDER - TOOL -

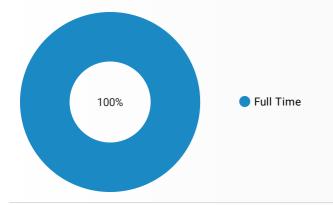
INTEREST BY SKILL TYPE



INTEREST BY SKILL LEVEL



INTEREST BY JOB TYPE



INTEREST BY JOB DURATION

No data

TOP EMPLOYERS & AGENCIES

EMPLOYER	POSTINGS +
GardaWorld	8
Clean Facilities Inc.	7
Southwest Business Products	3
Agency by GMS	3
Catalyst Community Corporation	3

1-5/5 <

>

TOP OCCUPATIONS

NOC_TITLE	POSTINGS -
Other financial officers	8
Light duty cleaners	7
Administrative assistants	3