

JOB SEARCH REPORT - MAY 2023

Page 1 of 2 | Who are the people looking for work?

Monthly Users 287

\$ 258.8%

FILTER

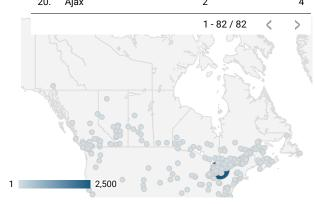
AGE GROUP

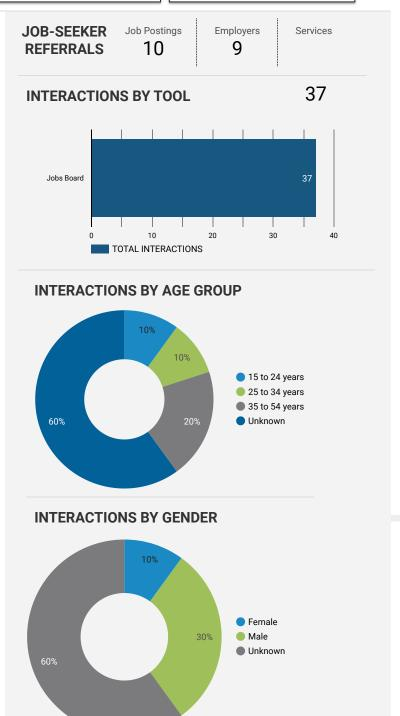
GENDER

TOOL

WEBSITE TRAFFIC BY LOCATION

	City	Users	Pageviews •
1.	Toronto	109	295
2.	Gibsons	26	31
3.	Ottawa	5	26
4.	Mississauga	14	20
5.	Niagara-on-the-L	1	19
6.	Barrie	3	18
7.	Brampton	8	17
8.	New Tecumseth	1	12
9.	Vaughan	5	10
10.	London	4	9
11.	Markham	8	9
12.	Greater Napanee	1	9
13.	Bengaluru	2	8
14.	Kitchener	4	8
15.	Mississippi Mills	2	6
16.	Mont-Joli	1	6
17.	Mecca	1	5
18.	Nairobi	2	5
19.	Halifax Regional	1	4
20.	Ajax	2	4
		1 - 82	/ 82





Source:

Job search data is collected from user interactions with the job finding tools on the workforceinnovation.ca website. Location data is collected by Google Analytics and cannot be filtered using the age range, gender or tool filters at the top of the page.







This Employment Ontario service is funded in part by the Government of Canada and the Government of Ontario.

Ce service Emploi Ontario est financé en partie par le gouvernement du Canada et le gouvernement de l'Ontario.



JOB SEARCH REPORT - MAY 2023

Page 2 of 2 | What kind of jobs are people looking for?

Monthly Users 287

± 258.8%

FILTER AGE GROUP **GENDER** TOOL

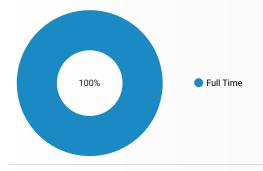
INTEREST BY SKILL TYPE

No data

INTEREST BY SKILL LEVEL

No data

INTEREST BY JOB TYPE



INTEREST BY JOB DURATION

No data

TOP EMPLOYERS & AGENCIES

EMPLOYER	POS	TINGS +
TVO		9
DIABETES HEART RESEARCH CENTER CORP		6
Illumiti		4
Queue Immigration Inc.		4
Horne Brothers Construction		3
Kijiji Jobs		3
Encore Global		2
Dallas IT		2
	1-8/8	< >

TOP OCCUPATIONS

NOC_TITLE	POSTINGS *
Medical administrative assistants	6
Educational counsellors	4
Carpenters	3
Light duty cleaners	3
Material handlers	2
Database analysts and data administrators	2

1-6/6 <>

