JOB SEARCH REPORT - NOVEMBER 2022

Page 1 of 2 | Who are the people looking for work?

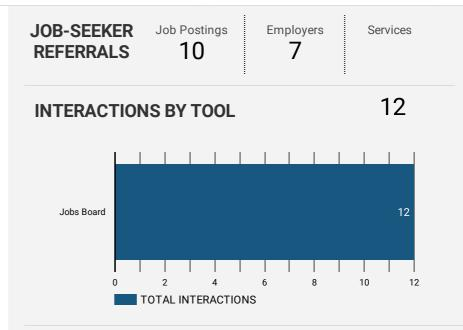
Monthly Users 10

-37.5%

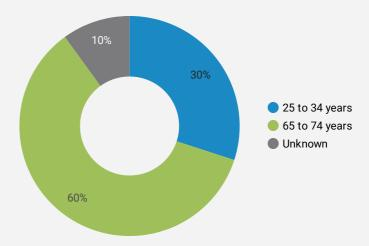
FILTER AGE GROUP - GENDER - TOOL -

WEBSITE TRAFFIC BY LOCATION

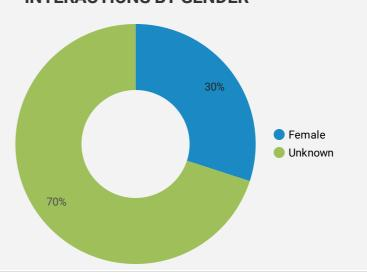
	City	Users	Pageviews ▼
1.	Toronto	3	54
2.	Arnprior	2	16
3.	London	1	12
4.	Burlington	1	3
5.	Pickering	1	2
6.	Gibsons	1	1
7.	Saint-Pierre	1	1

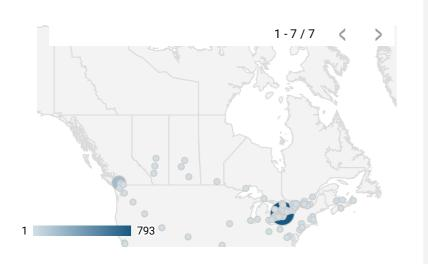


INTERACTIONS BY AGE GROUP



INTERACTIONS BY GENDER





Source:

Job search data is collected from user interactions with the job finding tools on the workforceinnovation.ca website. Location data is collected by Google Analytics and cannot be filtered using the age range, gender or tool filters at the top of the page.



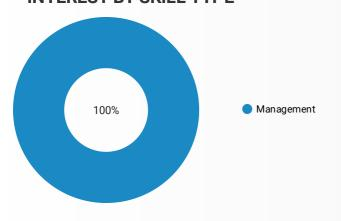






FILTER AGE GROUP GENDER TOOL

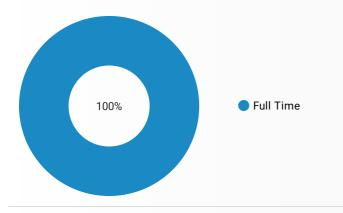
INTEREST BY SKILL TYPE



INTEREST BY SKILL LEVEL

No data

INTEREST BY JOB TYPE



INTEREST BY JOB DURATION

No data

TOP EMPLOYERS & AGENCIES

EMPLOYER	POSTINGS +
Sovereign Consulting Inc.	2
INGWE	2
Hain Celestial Group	1
Synpulse Holding AG	1
Scotiabank	1
Slash and Scroll	1

1-6/6 <>

TOP OCCUPATIONS

NOC_TITLE	POSTINGS +
Authors and writers	3
Financial managers	1
Financial and investment analysts	1