# **JOB SEARCH REPORT - OCTOBER 2022**

Page 1 of 2 | Who are the people looking for work?

Monthly Users

-23.8%

16

**FILTER** 

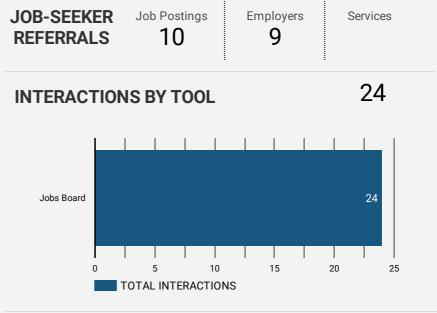
AGE GROUP

GENDER **→** 

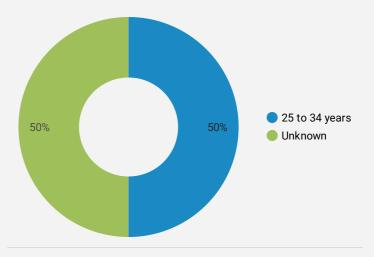
TOOL

#### **WEBSITE TRAFFIC BY LOCATION**

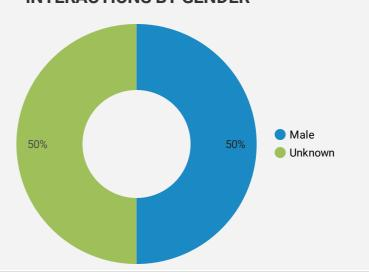
	City	Users	Pageviews 🔻
1.	Toronto	5	18
2.	Gibsons	1	5
3.	Newcastle	1	3
4.	Brampton	1	3
5.	London	1	2
6.	Brantford	1	1
7.	Quebec City	1	1
8.	Mississauga	1	1
9.	Lower Sackville	1	1
10.	Quincy	1	1
11.	Windsor	1	1

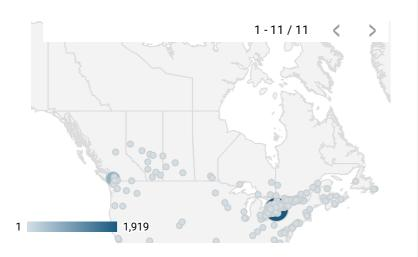


#### INTERACTIONS BY AGE GROUP



### **INTERACTIONS BY GENDER**





#### Source:

Job search data is collected from user interactions with the job finding tools on the workforceinnovation.ca website. Location data is collected by Google Analytics and cannot be filtered using the age range, gender or tool filters at the top of the page.











**GENDER FILTER AGE GROUP TOOL** 

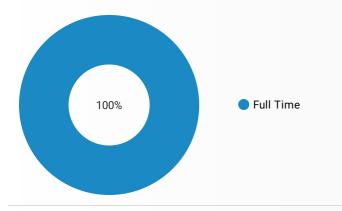
### **INTEREST BY SKILL TYPE**

No data

### **INTEREST BY SKILL LEVEL**

No data

### **INTEREST BY JOB TYPE**



# **INTEREST BY JOB DURATION**

No data

# **TOP EMPLOYERS & AGENCIES**

EMPLOYER	POSTINGS +
Midland Inn & Suites	5
Toronto Painting Contractors	5
Sonia Management	4
Faz Staffing Solutions	2
Screamin Gorilla Signs	2
TMC Inc	2
Kheime Cafe	1
Ghost Kitchen	1

1-8/8 <>

# **TOP OCCUPATIONS**

NOC_TITLE	POSTINGS +
Other customer and information services represe	5
Property administrators	4
Social workers	2
Delivery and courier service drivers	1
Food service supervisors	1