# **JOB SEARCH REPORT - SEP 2022**

Page 1 of 2 | Who are the people looking for work?

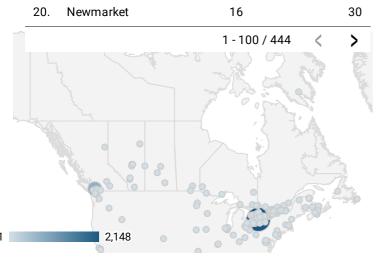
Monthly Users **4,816 •** 52.7%

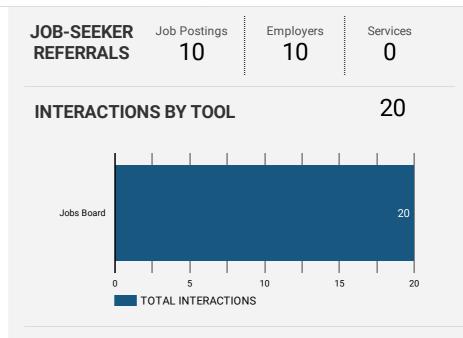
FILTER AGE GROUP - GENDER -

TOOL

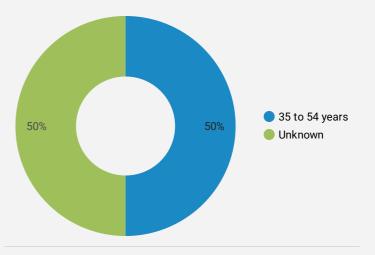
#### **WEBSITE TRAFFIC BY LOCATION**

|     | City          | Users Pa      | geviews 🕶 |
|-----|---------------|---------------|-----------|
| 1.  | Toronto       | 1,368         | 2,148     |
| 2.  | Gibsons       | 611           | 733       |
| 3.  | Mississauga   | 144           | 196       |
| 4.  | Brampton      | 90            | 121       |
| 5.  | Montreal      | 87            | 119       |
| 6.  | Markham       | 71            | 114       |
| 7.  | Ottawa        | 67            | 95        |
| 8.  | Dublin        | 21            | 94        |
| 9.  | Richmond Hill | 53            | 87        |
| 10. | Hamilton      | 53            | 83        |
| 11. | London        | 47            | 71        |
| 12. | Vaughan       | 54            | 60        |
| 13. | Kitchener     | 30            | 42        |
| 14. | Calgary       | 28            | 41        |
| 15. | Vancouver     | 24            | 39        |
| 16. | Innisfil      | 25            | 37        |
| 17. | Oakville      | 26            | 35        |
| 18. | Edmonton      | 19            | 35        |
| 19. | Burlington    | 15            | 34        |
| 20. | Newmarket     | 16            | 30        |
|     |               | 1 - 100 / 444 | < >       |

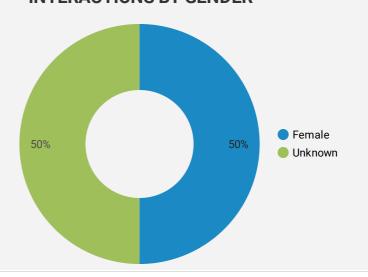




# **INTERACTIONS BY AGE GROUP**



## **INTERACTIONS BY GENDER**



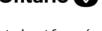
#### Source:

Job search data is collected from user interactions with the job finding tools on the workforceinnovation.ca website. Location data is collected by Google Analytics and cannot be filtered using the age range, gender or tool filters at the top of the page.









# **JOB SEARCH REPORT - SEP 2022**

Page 2 of 2  $\mid$  What kind of jobs are people looking for?

Monthly Users 4,816 **±** 52.7%

**FILTER AGE GROUP GENDER TOOL** 

# **INTEREST BY SKILL TYPE**

No data

## **INTEREST BY SKILL LEVEL**

No data

## **INTEREST BY JOB TYPE**

No data

# **INTEREST BY JOB DURATION**

No data

## **TOP EMPLOYERS & AGENCIES**

| EMPLOYER                         | POS       | STINGS + |
|----------------------------------|-----------|----------|
| lt's Caliber                     |           | 5        |
| Vista Grande Canada Inc.         |           | 4        |
| Doras Labs                       |           | 2        |
| Triumph Advertising Inc          |           | 2        |
| Noble Precision Tooling Ltd      |           | 2        |
| Remote Career                    |           | 1        |
| Tutorax                          |           | 1        |
| Boast Al                         |           | 1        |
| NTT Business Process Outsourcing |           | 1        |
|                                  |           |          |
|                                  |           |          |
|                                  |           |          |
|                                  |           |          |
|                                  | 1 - 9 / 9 | < >      |

# **TOP OCCUPATIONS**

| NOC_TITLE                                       | POSTINGS + |
|---|------------|
| Data entry clerks                               | 6          |
| Business development officers and marketing res | 4          |
| Machinists and machining and tooling inspectors | 2          |
| Administrative assistants                       | 1          |
| Accounting and related clerks                   | 1          |
| Other customer and information services represe | 1          |