# **JOB SEARCH REPORT - AUG 2022**

Page 1 of 2 | Who are the people looking for work?

**FILTER** 

AGE GROUP

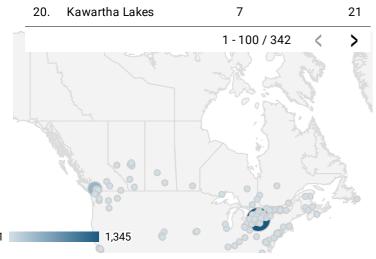
GENDER

TOOL

-

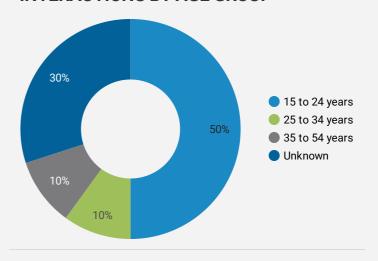
#### **WEBSITE TRAFFIC BY LOCATION**

	City	Users	Pageviews 🔻
1.	Toronto	835	1,345
2.	Gibsons	299	415
3.	Mississauga	78	136
4.	Brampton	51	79
5.	Dublin	18	74
6.	Ottawa	35	67
7.	London	38	63
8.	Markham	46	60
9.	Hamilton	28	54
10.	Barrie	8	45
11.	Montreal	34	42
12.	Vaughan	27	29
13.	Richmond Hill	26	26
14.	East Gwillimbury	2	25
15.	Oshawa	17	23
16.	Milton	12	23
17.	Ashburn	15	23
18.	Oakville	18	22
19.	Kitchener	18	21
20.	Kawartha Lakes	7	21
		1 - 100 / 3	342 < >

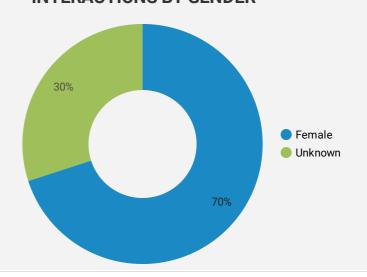




#### INTERACTIONS BY AGE GROUP



## **INTERACTIONS BY GENDER**



#### Source:

Job search data is collected from user interactions with the job finding tools on the workforceinnovation.ca website. Location data is collected by Google Analytics and cannot be filtered using the age range, gender or tool filters at the top of the page.









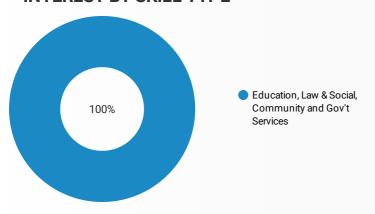
# **JOB SEARCH REPORT - AUG 2022**

Page 2 of 2  $\mid$  What kind of jobs are people looking for?

Monthly Users 3,153 **\$** 333.7%

**FILTER AGE GROUP GENDER TOOL** 

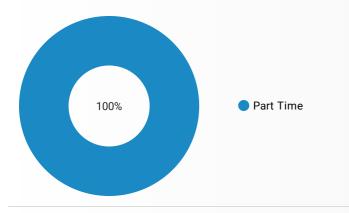
# **INTEREST BY SKILL TYPE**



# **INTEREST BY SKILL LEVEL**

No data

## **INTEREST BY JOB TYPE**



# **INTEREST BY JOB DURATION**

No data

## **TOP EMPLOYERS & AGENCIES**

EMPLOYER	POSTINGS +
Hess Survey LLC	3
RLG Systems Canada	2
Assured Automotive Collision	2
Party City	1
TIKTAL	1

1-5/5 <>

# **TOP OCCUPATIONS**

NOC_TITLE	POSTINGS •
Other customer and information services represe	3
Information systems analysts and consultants	2
Motor vehicle body repairers	2
Retail salespersons	1