JOB SEARCH REPORT - MAY 2022

Page 1 of 2 | Who are the people looking for work?

Monthly Users 1,195 **\$** 82.7%

FILTER

AGE GROUP

GENDER

JOB-SEEKER

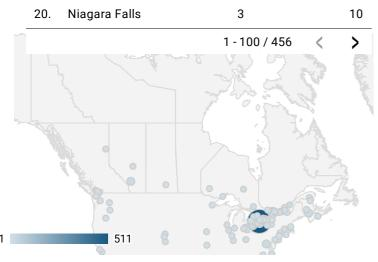
TOOL

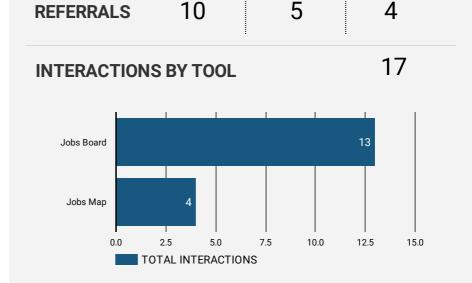
Employers

Services

WEBSITE TRAFFIC BY LOCATION

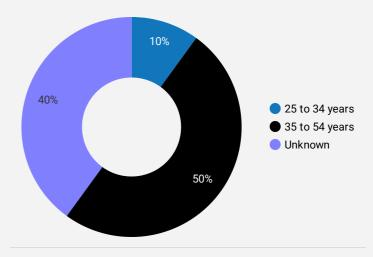
	City	Users	Pageviews ▼
1.	Toronto	206	511
2.	London	10	55
3.	Ottawa	9	49
4.	Mississauga	18	42
5.	Lagos	17	32
6.	Seville	10	24
7.	Windsor	3	23
8.	Dhaka	13	22
9.	Ashburn	20	20
10.	Batangas	1	18
11.	Saint John	2	17
12.	Calgary	8	15
13.	Brampton	10	15
14.	Vaughan	12	13
15.	Tehran	5	12
16.	Quebec City	8	12
17.	Columbus	11	12
18.	Dublin	3	11
19.	Montreal	11	11
20.	Niagara Falls	3	10
		1 - 100 ,	/ 456 〈 >



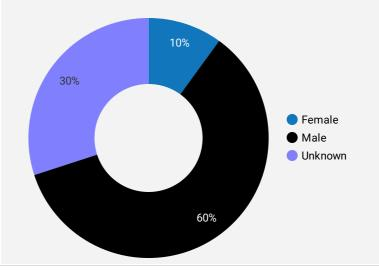


Job Postings

INTERACTIONS BY AGE GROUP



INTERACTIONS BY GENDER



Source:

Job search data is collected from user interactions with the job finding tools on the workforceinnovation.ca website. Location data is collected by Google Analytics and cannot be filtered using the age range, gender or tool filters at the top of the page.









JOB SEARCH REPORT - MAY 2022

Page 2 of 2 \mid What kind of jobs are people looking for?

Monthly Users 1,195 **\$** 82.7%



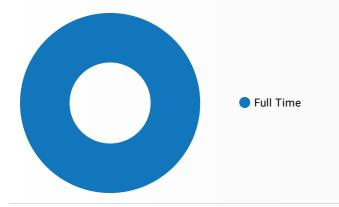
INTEREST BY SKILL TYPE

No data

INTEREST BY SKILL LEVEL

No data

INTEREST BY JOB TYPE



INTEREST BY JOB DURATION

No data

TOP EMPLOYERS & AGENCIES

POSTINGS +
3
3
1
1

1-4/4 <>

TOP OCCUPATIONS

NOC_TITLE	Postings •
Food counter attendants, kitchen helpers and rel	3
Medical administrative assistants	1
Delivery and courier service drivers	1